

Plug-in, Compact Surge Protective Device for Power Lines (100V AC)

DESCRIPTION

The MLP-P100 is a high-performance surge protective device (SPD) for 100V AC power lines that protects electrical instruments by absorbing lightning-induced surge voltage. This SPD consists of a plug part and a socket part. The plug part features a deterioration indication function.

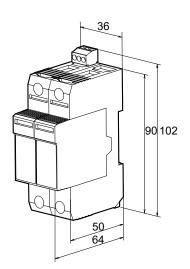
ORDERING INFORMATION

Ordering Code MLP-P100

SPECIFICATIONS

PERFORMANCE

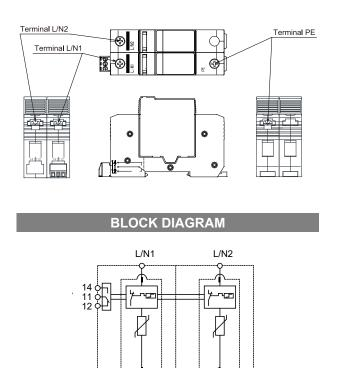
Item		Measuring	Performance
Maximum Continuous Operating Voltage (Uc)		Conditions	150V AC (50/60Hz)
Nominal Voltage (Un)		_	Single-phase 2-wire 100V, 150V
Operation Starting Voltage		V1mA	L-L: 512-620V L-E: 256-310V
Maximum Discharge Current (Imax)		8/20µs	L-L-E: 40kA
Nominal Discharge Current (In)		8/20µs	L-L-E: 5kA
Voltage Protection Level (Up)		As per JIS	L-L: 1400V max. L-E: 700V max.
Overcurrent Protection		L/N-PE	Fuse 30A (FDS-20kA)
Short-circuit Current Rating (Isccr)		_	25kA
Temporary Overvoltage Characteristics (U⊺)			175V, 5 sec.
Residual Current (I _{PE})		132V AC (L/N-PE)	1mA max.
Response Time		—	3ns max.
Degree of Protection			IP20
Terminal Identification			Provided
Status Indicator		Normal/Faulty	Green/Red
Location Category		—	Indoor
Terminals for Deterioration Detection	Normal	11-12	Closed
		11-14	Open
	Faulty	11-12	Open
		11-14	Closed
	Maximum Operating Voltage/Current		250V/1.5A AC
JIS Compliance		JIS C 5381-11 (class II)	



ENVIRONMENTAL

_	-	
Location of Use	Machine room or equipment enclosure	
Rated Operating Temperature	-40 to 70°C	
Rated Operating Humidity	90% RH max. (non-condensing)	
Storage Temperature	-40 to 70°C	
Storage Humidity	90% RH max. (non-condensing)	
Altitude	2000m max.	
PHYSICAL		
Construction	Plug-and-socket, two-piece construction	
Grounding	Class D [100Ω max.]	
Installation	DIN rail mounting	
Wiring	M4 screw terminal connection (less than 12mm wide) Recommended cable: 2mm ² (AWG14) to 8mm ² (AWG8) Tightening torque: 1.27 to 1.96 Nm NOTE: When using two solderless terminals stacked together, J.S.T. Mfg's V2-P4 or FV2-P4 is recommended.	
Terminals for	Recommended cable:	
Deterioration Detection	0.05mm ² (AWG30) to 2mm ² (AWG14)	
Dimensions	Stripping length: 7 to 8 mm $W36 \times D102 \times H64$ mm	
Weight	Approx. 215g	
MATERIAL		
Plug / Socket	Polycarbonate	

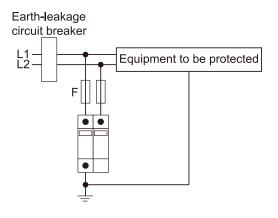
TERMINAL ASSIGNMENTS



ΡE

INSTALLATION EXAMPLE

100V AC, secondary side of earth-leakage circuit breaker Single-phase, two-wire system, without earthing



F: Recommended fuses (FDS-20kA)

NOTE: If the distance from the MLP device to the equipment to be protected is over 10 meters, it is recommended that an additional MLP device adjacent to the equipment to be protected should be installed.